


Caseworker Core Module 4 SACWIS Lab: Assessing Risk of Future Harm Note Taking Guide

Strengths and Needs

Slide **5**


Child	Adult
Functioning	Functioning
Family Functioning	Historical



Slide

Family Risk Assessment

Neglect	
Abuse	



Villa Family Case Study (Part 1)

1. What additional information is necessary to assess the strengths and needs of the Villa family?

2. What additional information is necessary to assess the likelihood of future harm of Braydon Villa?

Slide

3. At this point in the case, what decisions need to be made?

Gathering information to Assess Risk of Future Harm Adult Functioning Child Functioning Slide Risk Assessment Field Guide Family Functioning Historical Functioning

Interviewing to Assess Risk of Future Harm: Practice

Fishbowl

Slide 11

1. What questions worked well?

2. What questions did not work well? What could have been done differently?

3. Which interviewing strategies were used? Were they effective? If not, why not?

Practical Application: Analyzing Information Gathered to Assess Risk

1. Is the information we have we have on the Villa family credible? Why or Why Not?

Slide

13

2. Is there bias influencing our information on the Villa family? Why or Why Not?

3. What additional information do we need to accurately assess risk?

Child Functioning

Which domains are Risk Contributors?

Which domains are Non-Risk Contributors?

Slide 15

What behaviors or situation have you observed to support your assessment?

Adult Functioning Which domains are Risk Contributors? Which domains are Non-Risk Slide Contributors?

What behaviors or situation have you observed to support your assessment? Family Functioning Which domains are Risk Contributors? Which domains are Non-Risk Contributors? Slide

What behaviors or situation have you observed to support your assessment?

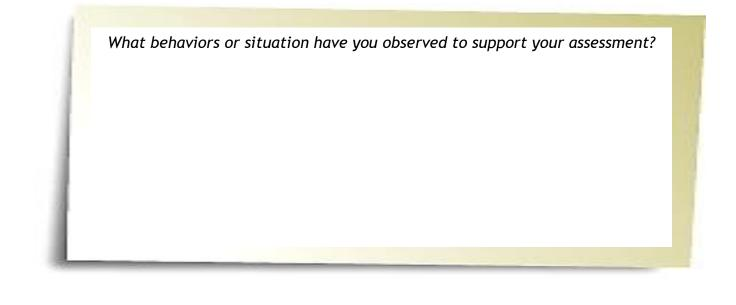
Family Perception

1. How does the family perceive their situation?

Slide 18

Remember...Use their
words and their
perspective. This is not
the caseworker's
interpretation of the
family's perception

Historical Functioning Which domains are Risk Contributors? Which domains are Non-Risk Contributors? Slide



What are your hypotheses about the risk level of the Villa family?

Notes

Slide 20

Practical Application

- 1. What RCs and NRCs interrelate?
- 2. What RCs can be leveraged as strengths to help reduce the risk to Braydon?

Slide 22

3. What is our understanding of the current safety status of Braydon?

4. How do all of the safety and risk assessment variables contribute to or decrease the safety and/or risk of Braydon Villa?

5. Based on the synthesis, what is your professional opinion about what this family needs?

Transfer of Learning

What have you learned that is different than what you already knew?

What barriers do you anticipate to implementing good risk assessment into your work?

Slide 25

What county-specific practices will impact risk assessment?

Thank You

Please Complete your E-Track Evaluation!



The OCWTP can meet all your learning needs!

Please visit E-track to check out our catalog of learning opportunities or contact your RTC for more information.