

Caseworker Core Module 4 Note Taking Guide

Notes

Slide 5

Assessment

The cornerstone of child welfare practice.

Assessment

- Slide 6
- √ Gather
- ✓ Document
- ✓ Analyze
- ✓ Synthesize

Notes


Notes

Slide 7


Assessment is routine.

Caseworker Core Module 4: Assessment and Safety Planning in Family-Centered Child Protective Services Developed by the Institute for Human Services for the Ohio Child Welfare Training Program, June 2015, Revised April 2022

1



Quality Assessment is critical to the safety, permanency, and well-being of children and families.



What questions must be answered to assure safety, permanency, and well-being?

Slide 12

Slide 14



Assessments guide case decisions. CAPM tools promote sound decision making.

Notes

CPS Activity

1. Point of Referral - Screening Decision

Purpose: To determine if this referral should be accepted as a report

What we need to know:

	Casework Action:
2.	Pathway Assignment Decision
	<u>Purpose</u> : To determine if this report should be served via the Alternative or Traditional Response Track.
	What we need to know:
	Casework Action:
3.	The Assessment of Safety for TR and AR Cases
	<u>Purpose</u> : To identify if there are active safety threats.
	What we need to know:
	Casework Action:

4.	The Assessment of Risk for AR and TR cases
	<u>Purpose</u> : To determine what, if any, level of agency services is necessary. <u>What we need to know</u> :
	Casework Action:
5.	Selecting a Legally Authorized Out-of-Home Placement When Children Cannot Be Maintained Safely in Their Own Home (may be conducted at the intake level as well as at the ongoing services level).
	<u>Purpose</u> : Must determine what the least restrictive out-of-home placement setting is.
	What we need to know:
	Casework Action:
6.	Assess reunification readiness
	<u>Purpose</u> : To determine if active safety threats are controlled or eliminated and if the family is ready to reunify.
	What we need to know:
	Casework Action:

Notes

Slide 17

Child Safety must be assessed throughout the life of the entire case. Assessing safety is the responsibility of all caseworkers.

Safe =

Slide 18

Unsafe =



See Handout #4, CAPM Tools

Consequences of Poor Assessment

- Serious harm to children
- Increased trauma to children and families
- Unnecessary interventions, including separation
- Needs remain unmet
- Wasted time and resources
- Fail to achieve desired outcomes

Notes

Slide 21

Other types of assessments you will see in Child Welfare

- Family and Child Assessments (aka Home Studies)
- Specialized assessments

Notes

Slide 23

7 Steps of Critical Thinking:

- 1. Determine the purpose
- 2. Identify assessment criteria or questions
- 3. Gather information
- 4. Analyze information
- 5. Test Hypotheses
- 6. Synthesize information to draw conclusions
- 7. Make well-informed decisions

Notes

Notes

Slide 25

Critical Thinking Step 1: Purpose of Assessing Safety:

Examine present danger of serious harm.

Initial Assessment of Safety

Assessed at first contact:

- Slide 26
- Determines if the child is safe in their home or if they need protective intervention.
- Documented in SACWIS on the Safety Assessment Tool.
- Must be completed within four working days of screen-in and documented in SACWIS within 10 working days.

Assessed at Specific Case Points

- Slide 27
- Family Assessment
- Case Review
- Semi-Annual Review
- Ongoing Case Investigation
- Specialized Assessment
- Reunification Assessment



Notes

Caseworker Core Module 4: Assessment and Safety Planning in Family-Centered Child Protective Services
Developed by the Institute for Human Services for the Ohio Child Welfare Training Program, June 2015, Revised April 2022

3-Pronged Approach to Assessing Safety

- Identify which safety factors are present
- 2. Assess child vulnerabilities that are present or absent
- Assess parental protective capacities that are present or lacking

Consider:

- √ historical information
- use the additional information to determine if the safety threats need to be controlled

Assessing Safety Factors

Slide 33

Slide

34

Slide

31

11 safety factors

 Consider each safety factor and determine if the safety factor is present.

Safety Factors

Assessed in each of the CAPM tools AND at every Face-to-Face Contact:

- Safety Assessment
- Family Assessment
- Case Review
- Semi-Annual Administrative Review
- Ongoing Case Assessment/Investigation Tool
- Specialized Assessment/Investigation Tool
- Reunification Assessment



Notes

Notes

Caseworker Core Module 4: Assessment and Safety Planning in Family-Centered Child Protective Services
Developed by the Institute for Human Services for the Ohio Child Welfare Training Program, June 2015, Revised April 2022

Child Vulnerability

Slide 38

Slide

41

- Degree to which a child can avoid or modify the impact of safety factors that are present or risk concerns
- Must consider child's behaviors, characteristics, or temperaments that challenge caregiver's patience and coping skills

Notes

Notes


Child Vulnerability Must be Assessed When?

- Initial Assessment of Safety
- Every face-to-face contact
- At certain points along the case continuum
 - Family Assessment
 - Case Review
 - Ongoing Case
 Assessment/Investigation Tool
 - Specialized Assessment/Investigation Tool
 - Semi-Annual Administrative Review
 - Reunification Assessment

Must Assess the Following Domains:

Slide 42

- Physical
- Cognitive
- Emotional
- Behavioral
- Historical



Caseworker Core Module 4: Assessment and Safety Planning in Family-Centered Child Protective Services Developed by the Institute for Human Services for the Ohio Child Welfare Training Program, June 2015, Revised April 2022

List characteristics or traits that increase a child's vulnerability to abuse or neglect:

Vulnerability Characteristic	Reason	Domain



See Handouts 5 & 6: Guidance Article on Child Vulnerability

Characteristics or Traits that Increase Vulnerability

Vulnerability of a child relates to...

Slide 44

- Age of a child
- Ability to escape or get away from a situation
- Ability to care for oneself
- Behaviors or conditions that are irritating or demanding



When documenting child vulnerabilities, it is important to document **why** a particular characteristic or trait makes a child more vulnerable to imminent harm as a result of safety threats.

Notes

Notes

Slide 46

 Caregiver's capacity to adequately care for and protect their children.

Protective Capacity

 Family Strengths or resources that reduce, control, or prevent threats of serious harm from arising.

Notes

Slide 47

Each adult in the home must be assessed to determine if protective capacities are present or lacking:

- Cognitive
- Emotional
- Behavioral

Caseworker Core Module 4: Assessment and Safety Planning in Family-Centered Child Protective Services
Developed by the Institute for Human Services for the Ohio Child Welfare Training Program, June 2015, Revised April 2022

Notes

Slide 49

Caseworkers must consider child vulnerability, protective capacities, and safety threats to make a determination about child safety.



See Handouts #7 and #8: Assessing Parental (Caregiver) Protective

Capacities and Adult Protective

Capacity Checklist

Protective Capacity Activity

How would you recognize if adults in the home had the examples of protective capacities listed on the handout?


Slide 50

Caseworker Core Module 4: Assessment and Safety Planning in Family-Centered Child Protective Services Developed by the Institute for Human Services for the Ohio Child Welfare Training Program, June 2015, Revised April 2022

3. What were the two main characters wearing?

4. Why do you think Jo (Helen Hunt) stared at the coming storm?

5. What emotional response did you have to the clip?




Slide 56

Relevant

Documenting the Assessment of Safety in Activity Logs

Must provide enough information in the Activity Logs to justify the caseworker's actions regarding safety of the child:

- Discontinue safety plan
- No change in safety status
- Changes in protective capacities, child vulnerabilities and safety factors that are present



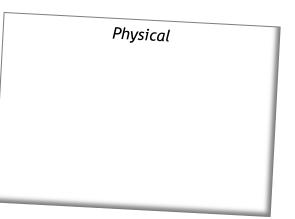


See Handout #9 & #10: Safety Assessment Safety Factors Guide & Kelley Family **Initial Report**


Assessing Safety - Answer the following questions about the Kelley **Family**

1. What characteristics does Tammy Kelley have that make her vulnerable?

Slide 61



Emotional



Child Vulnerabilities and Safety Factors also documented in the Reassessment of Safety in the following tools:

- Family Assessment
- Case Review/SAR
- OCAIT
- SAIT
- Reunification Assessment
- Activity Logs

Slide 64

Bias in Analysis:

Notes

Critical Thinking Step #4: Analyze Information

1. Is the information we have on the Kelley family relevant? Reliable?

Slide 65

- 2. Is there enough information to make hypotheses about safety or child vulnerabilities?
- 3. What bias may be influencing your interpretation?

4. Be prepared to share with the large group.

Slide 66

Critical Thinking Step #5: Test
Hypotheses

Hypotheses about Safety and Risk

Safety Hypotheses:

This child is in immediate danger of serious harm.

Slide 67

This child needs an immediate response to control safety threats.

Risk Hypotheses:

This child is at risk of future harm.

These services would reduce the risk of maltreatment to this child.



Notes

Develop hypotheses about whether Tammy Kelley is safe.

Be prepared to share with the group.

More Information: Protective Capacities

What strengths and resources (protective capacities) can the family use to reduce, control, or prevent harm to Tammy Kelley in each of the following domains?

Cognitive

Emotional

Slide 69

Behavioral

What deficits in protective capacities put Tammy in danger of serious harm?

What would you need to see Mrs. Kelley say or do to be able to identify additional protective capacities?


What, if any, additional safety factors are present? (Add to Handout #9)

What information is presented that confirms or denies our hypotheses?



Handout #8: Adult Protective Capacities

Slide 70 Protective Capacities are documented in SACWIS:



Caseworker Core Module 4: Assessment and Safety Planning in Family-Centered Child Protective Services Developed by the Institute for Human Services for the Ohio Child Welfare Training Program, June 2015, Revised April 2022

More on the Kelley Family

• What, if any, new protective capacities did you identify?

Slide 71

- What, if any, additional deficits in protective capacities did you identify?
- What, if any, additional safety factors did you identify? (Add to Handout #9)

Be prepared to share with the group.

Slide 72

Critical Thinking Step #6: Synthesis

As new information is gathered it is continuously integrated into our understanding about the safety of the child.



Practice Synthesis

Synthesize the information you have about Tammy Kelley's safety:

Slide 74


- Does the presence of any protective capacities control any safety factors that are present?
- Do the child vulnerabilities exacerbate the safety factors that are present? If so, how?

- What has changed in your understanding about the safety of the child?
- What new meaning or understanding do you have about the Kelley family and the safety of the Kelley child with the information you have gathered up to this point?

Be prepared to share your response.


Critical Thinking #7: Decide

Slide 76 When sound critical thinking is applied to the CAPM framework we are more likely to achieve sound decisions for children and families.



Must determine the final safety decision:

Is an immediate response necessary to control any active safety threats?



Safety Response Decision

Answer the following questions about the Kelley family:

What is your decision about the safety of Tammy Kelley?

Slide 78

- Is an immediate response necessary to control any active safety threats?
- What might be necessary to control activity safety threats?

Handout #11: Safety Assessment Key Term Definitions

Slide 79

Errors?	What causes the error?	How can critical thinking help avoid the error?

Errors in Assessment

		HANDOUT 3
	Errors in Assessment	Notes
Slide 80	 Errors in Purpose and Criteria Errors in Information Gathering Errors in Analysis Errors in Synthesis Errors in Decision Making 	
		M. d
Slide 82	 Safety Plan Specific and concrete plan for controlling threats of serious harm to a child. Implemented immediately upon identification that a family's protective capacities are not sufficient to manage immediate safety threats. 	Notes

Three types of safety plans:

- Voluntary in-home safety plan
- Voluntary out-of-home safety plan
- Legally Authorized out-of-home safety plan

Effective Safety Plans

- Control an active safety threat and/or remove an active safety threat
- Supplement protective capacities
- Can be monitored
- Can be effectively implemented
- Put safeguards in place to ensure children are and remain safe
- Require a responsible person to inform and/or assist to ensure children are and remain safe
- Include parental (caregiver) participant
- Usually involves an outside controlling factor

Slide

86

Slide

85

Safety Planning

Answer the following questions about the Kelley family:

- How can threats to the safety of Tammy Kelley be controlled in this situation?
- How could you talk about how to control the safety threats with Mr. and Mrs. Kelley in a way that is respectful, engaging, honest, and transparent?

- What kind of safety plan do you think is necessary? How did you come to this decision?
- What will you need to see or hear from the Safety Plan participants to feel confident that they will uphold the responsibilities in the Safety Plan?


Be prepared to share with the group.

Assessing Responsible Party

Must ensure that any parties identified as "responsible" for activities on the safety plan are assessed to determine:

Slide 87

- If they understand of the severity of the situation.
- If their level of concern about the child's safety is appropriate.
- If their behavior is consistent with their understanding of the situation.
- If they have a history of abusing or neglecting any child.



Caseworker Core Module 4: Assessment and Safety Planning in Family-Centered Child Protective Services Developed by the Institute for Human Services for the Ohio Child Welfare Training Program, June 2015, Revised April 2022

Quality Safety Plans:

- Address immediate threats to child safety.
- Are time limited.
- Are realistic.
- Are specific to the child and family.
- Have a monitoring method identified.
- Can include the involvement of others to assure safety.

Rely only on those who have been assessed as able to follow through with the safety plans as "responsible persons."

Notes

Practice Safety Planning

Slide 90

Slide

88

Answer the following questions:

• What are the safety threats and serious harm from which the Kelley child needs protection?

Describe specific activities necessary to	protect Tammy Kelley.	Who will be responsible for the activity?
• Explain how each activity will control	the occurrence of serious harr	n
How will the activity(ies) be monitored?	How often will the activity(ies) be monitored?	Who will monitor the activities?

Handouts # 12, 13, & 14: Segment of Safety Planning from CPS worker manual, Safety Plan form, & SACWIS Safety Plan Report

Be prepared to share your responses with the group.

92

Safety Plan:

- Authorize
- Monitor
- Modify
- Discontinue

Slide 94



Critical Thinking Step #1: Purpose

Assessing Risk:

- Family Strengths and Needs (Clinical Assessment)
- Family Risk Assessment (Actuarial)



Notes

Strengths and Needs Assessed during:

- Family Assessment
- Case Review/SAR

Must be individualized to each family.

Critical Thinking Step #2: Criteria for Assessing Family Strengths and Needs

Slide 97

Slide

96

- Child maltreatment is complex, and no single factor has been identified as the cause.
- Many factors are related to child maltreatment, these are used to assess family strengths and needs and risk of future harm.

Four categories:

Slide 98

- Child Functioning
- Adult Functioning
- Family Functioning
- Historical Functioning



Caseworker Core Module 4: Assessment and Safety Planning in Family-Centered Child Protective Services
Developed by the Institute for Human Services for the Ohio Child Welfare Training Program, June 2015, Revised April 2022

Critical Thinking Step #3: Collecting Information

Caseworkers Must:

Slide 102

- Include all family members.
- Gather detailed information.
- Identify what is relevant.
- Use multiple sources.
- Respect the family's privacy.

Notes

Notes

Slide 103

Document in SACWIS

Document information in Activity Logs as it is collected.

Assessing Family Strengths and Needs

• What questions might you ask Mr. and Mrs. Kelley to gather the information you need to assess adult functioning, family functioning, and historical functioning?

Slide 104

How might you approach difficult topics in an engaging, honest, and transparent way?

Be prepared to share with the group.



Handout #15 & #16: Family Strengths and Needs Risk Assessment Checklist & Kelley Family Activity Log

	Critical Ininking Step #4: Analyze Information
•	What is the quality of information available about Tammy and the Kelley family?
•	What of the information is relevant? Reliable?
•	What bias do you have that may be interfering with your assessment?
•	What is the type, severity, and frequency of harm to Tammy?
•	What, if any, historical reports of abuse or neglect are present?
	What is Tammy's age?

Does Tammy's vulnerability contribute to her risk of harm? If so, how?

- Does Tammy's physical/cognitive/social development contribute to her risk of harm? If so, how?
- Does Tammy's emotional/behavioral functioning contribute to her risk of harm? If so, how?

- Which of these categories are Risk Contributors and which are Non-Risk Contributors?
 - Self-Protection?
 - Physical/Cognitive/Social Development?
 - Emotional/Behavioral Functioning?

Assessing Adult Functioning

Answer each of these questions about Mr. and Mrs. Kelley:

• Do their cognitive abilities contribute to the risk of harm to Tammy? If so, how?

Slide 108

- Does their physical health contribute to the risk of harm to Tammy? If so, how?
- Does their emotional/mental health functioning contribute to the risk of harm to Tammy? If so, how?

- Does their domestic relations/violence contribute to the risk of harm to Tammy? If so, how?
- Does their substance use contribute to the risk of harm to Tammy? If so, how?
- Does their response to stressors contribute to the risk of harm to Tammy? If so, how?
- Do their parenting practices contribute to the risk of harm to Tammy? If so, how?
- Which of these categories are Risk Contributors and which are Non-Risk Contributors?
 - Cognitive Abilities?
 - Physical Health?
 - Emotional/Mental Health Functioning?
 - Domestic Relations?
 - Substance Use?
 - Response to Stressors?
 - Parenting Practices?

Slide 110

Assessing Family Functioning

Answer the following questions about the Kelley Family:

- Do family roles, interactions, and relationships contribute to the risk of harm to Tammy? If so, how?
- Does the resource management and household maintenance contribute to the risk of harm to Tammy? If so, how?

- Do the extended family, social, and community supports contribute to the risk of harm to Tammy? If so, how?
- Which of these categories are Risk Contributors and which are Non-Risk Contributors?
 - Family Roles, Interactions, and Relationships?
 - Resource Management and Household Maintenance?
 - Extended Family, Social, and Community Supports?

Slide 112

Assessing Historical Functioning

Answer the following questions about Mr. and Mrs. Kelley:

- Does the caregiver's victimization of other children contribute to the risk of harm to Tammy? If so, how?
- Does the caregiver's abuse/neglect as a child contribute to the risk of harm to Tammy? If so, how?

 Does the impact of past services to the caregiver contribute to the risk of harm to Tammy? If so, how?

- Which of these categories are Risk Contributors and which are Non-Risk Contributors?
 - Caregiver's victimization of other children?
 - Caregiver's Abuse/Neglect as a child?
 - Impact of Past Services?

Assessing Family Perception

Slide 114

Answer the following questions about Mr. and Mrs. Kelley's perception of their situation:

• What does Mr. Kelley's perception of the abuse and neglect of Tammy appear to be?

- What does Mrs. Kelley's perception of the abuse and neglect of Tammy appear to be?
- How do Mr. and Mrs. Kelley appear to perceive their situation?

Critical Thinking Step #5: Generate Hypotheses

Slide 116

What are your hypotheses about the family's service need?

Critical Thinking Step #6: Synthesis

- Integrate all information about the family
- Necessary for identifying which NRCs are strengths
 - Must synthesize within each assessment category to determine the implication of the category



Practice Synthesis

Slide 118

Answer these questions:

• How do the risk contributors identified on the Kelley family interrelate?

- What NRCs are strengths? How do these mitigate the risk of future harm to Tammy?
- Using the Safety Assessment and the Family Strengths and Needs Assessment, what is your understanding of the Kelley family?
- What is your understanding of the Kelley family's service needs?
- What additional information do you need?


Critical Thinking Step #7: Decide

Assessment of Strengths and Needs guides these decisions:

How to use a family's strengths to

- build their capacity? What services are necessary to help
- What additional information is necessary to increase our understanding?

the family?



Slide 119

Family Risk Assessment

Critical Thinking Step #1: Purpose

Slide 121

- Promotes accurate and consistent conclusions about risk
- Estimates the likelihood of harm in the future
- Supports case decision-making

Actuarial Model

Slide 122


- Items in the assessment are statistically related to abuse and neglect
- Pre-tested statistical formulas support the determination about risk
- Not predictive, but provides guidelines to classify the level of risk

Factors that are associated with abuse or neglect

Slide 123

Child Characteristics

Parent/Caregiver Characteristics




Critical Thinking Step #2: Factors

2 sets of criteria

- One for neglect
- One for abuse

For Case Review/SAR, only one set of criteria is used



Neglect

- Whether the current report is for neglect
- Number of prior reports (abuse or neglect)
- Number of children in the home
- Number of adults in home at the time of the report
- Age of primary caregiver
- Characteristics of either caregiver (parenting skills, mental health)
- If either caregiver is involved in harmful relationships
- If either caregiver has a current substance abuse problem
- If household is experiencing severe financial difficulty
- Primary caregiver's motivation to improve parenting skills
- Caregiver(s) response to investigation and seriousness of complaint

Abuse

Slide 125

Slide

124

- Whether the current report is for physical or emotional abuse
- Prior abuse reports
- Prior CPS service history
- Number of children in the home
- If either caregiver was abused as a child
- If secondary caregiver has a current substance abuse problem
- If either caregiver has a history of domestic violence
- If either caregiver has a major parenting skills problem
- If child in the home has special needs or history of delinquency

Articulating the "why"

For your assigned scale, list the reasons you think the items on the scale might contribute to the risk of future harm of any child.

Critical Thinking Step #4, 5, & 6

- SACWIS system automatically analyzes and synthesizes the information entered in the CAPM Family Risk Assessment (Actuarial) Tool.
- Results in a risk score of low, moderate, high, or intensive.

Policy Override Permitted when:

- An in-home or out-of-home safety plan is still active.
- Non-accidental physical injury to any age child requiring medical treatment.
- Death (previous or current) of a caregiver's child or any other child in their care as a result of abuse or neglect.
- Sexual abuse cases where the alleged perpetrator is likely to have immediate access to the child victim.
- Cases with non-accidental physical injury to an infant.
- Positive toxicology screen of child at birth.



Notes

Slide 128

Slide

127

Caseworker Core Module 4: Assessment and Safety Planning in Family-Centered Child Protective Services Developed by the Institute for Human Services for the Ohio Child Welfare Training Program, June 2015, Revised April 2022

Slide 130

Critical Thinking Step #7: Decide

What level of agency involvement is necessary to reduce the risk of maltreatment?

Putting it all together: Synthesizing the assessment of strengths, needs, and risk of future harm

Use the following prompts to develop a final case synthesis for the Kelley Family:

- 1) Summarize the assessment findings in the corresponding areas below:

 <u>Safety</u> (including Safety Factors that are present, Child Vulnerability, Protective Capacities)
 - Safety Factors:
 - Child Vulnerability:

Slide 131

- Protective Capacity Considerations:
 - Cognitive:
 - Behavioral:
 - Emotional:

Active Safety Threat?

<u>Strengths and Needs</u> (including Risk Contributors, Strengths):

Child Functioning

Adult Functioning

Family Functioning

Historical Functioning
Family Perception:
Final Risk Level:
Child Harm:
Family History:
2) Write a paragraph that address the following:
To support the basis for the case decision, evaluate the following assessment variables and their relevance and importance to the case decision: safety factors that are present, protective capabilities, child vulnerability, child harm, active safety threats, risk contributors and the final level of risk, child and family strengths and needs, family history, and family perceptions.

Handouts # 17: Learner Post-Assessment



Areas of further development:

Thank You Please Complete your E-Track Evaluation!



The OCWTP can meet all your learning needs!

Please visit E-track to check out our catalog of learning opportunities or contact your RTC for more information.