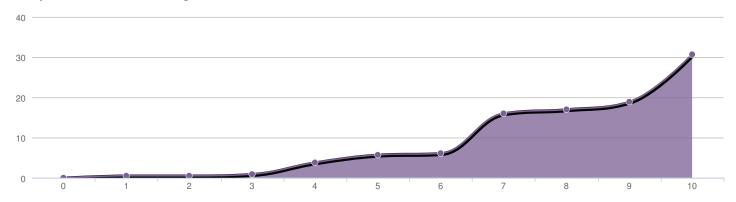
Staff Training - 2014 Overall Summary

Ability to understand training content



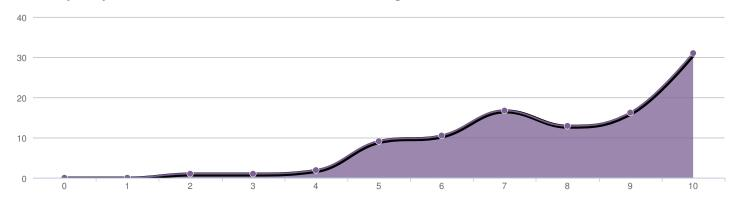
Statistics

| Average | 8.1 |
|---------|-----|
| Total | 212 |

New material covered

| Average | 7.1 |
|---------|-----|
| Total | 207 |

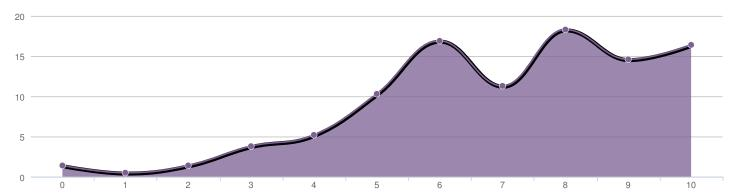
How likely will you use the information covered at this training?



Statistics

| Aver | age | 8.0 |
|------|-----|-----|
| Tota | | 210 |

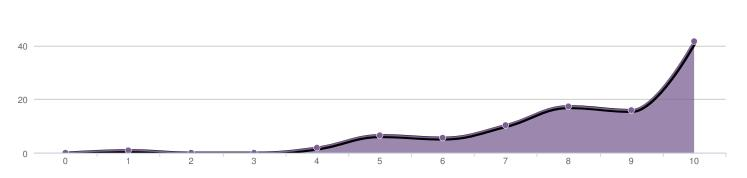
Presentation's ability to hold trainee's attention



| Average | 7.1 |
|---------|-----|
| Total | 213 |

Facilitator(s) preparation

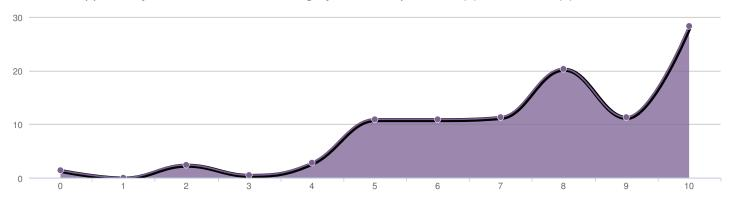




Statistics

| Average | 8.4 |
|---------|-----|
| Total | 214 |

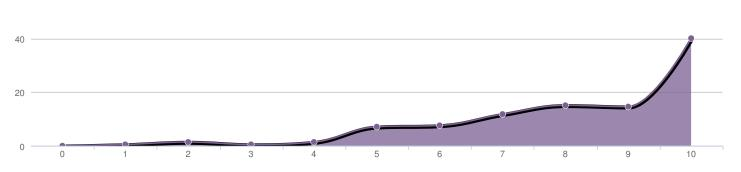
If I had the opportunity to attend another training by the same presenter(s) or facilitator(s), I would



| Average | 7.6 |
|---------|-----|
| Total | 212 |

The setting for this training was



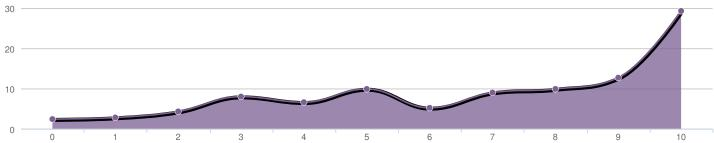


Statistics

| Average | 8.3 |
|---------|-----|
| Total | 212 |

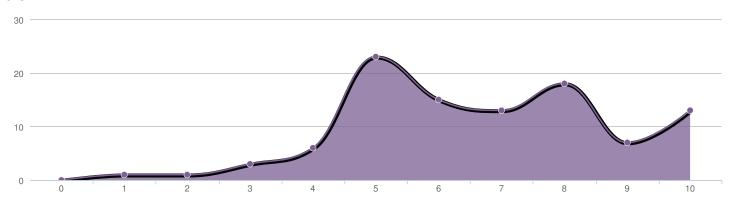
The time allotted for this training was





| Average | 6.9 |
|---------|-----|
| Total | 212 |

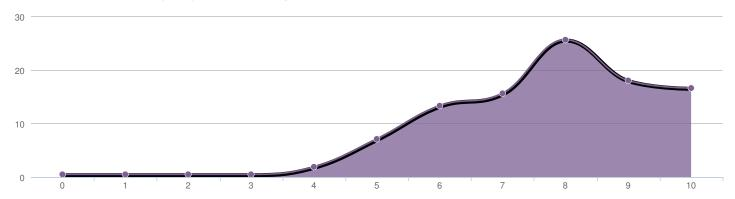
Did this training allow you the opportunity to get to know your co-workers or your peers better or share ideas with them?



| Average | 6.7 |
|---------|-----|
| Total | 100 |

Statistics

I would rate the overall quality of the training as



| Statistics | • |
|------------|-----|
| Average | 7.7 |
| Total | 211 |