

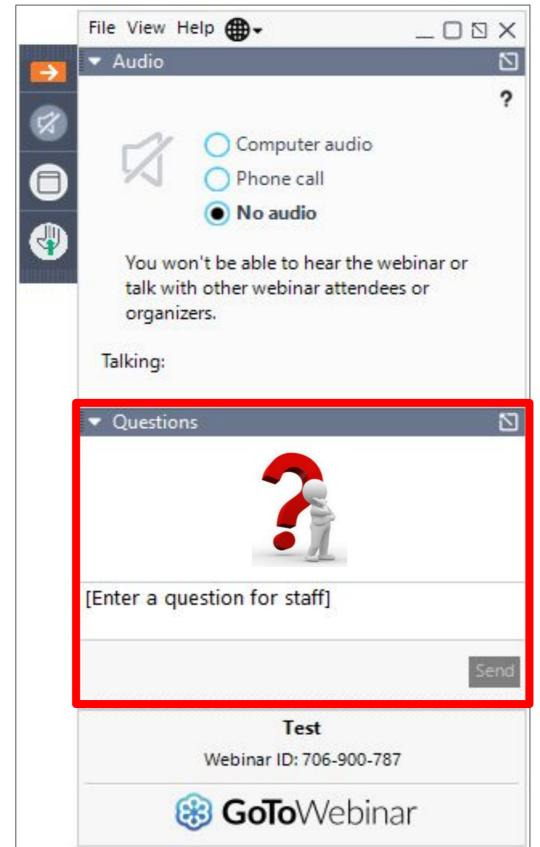
Navigating Your Practices New Normal

Leveraging Telehealth Templates for Sick and Well Visits



Welcome to Navigating Your Practices New Normal: Leveraging Telehealth Templates for Sick and Well Visits Audience: All

- email.



• Attendees will be muted. If you have a question, enter it into the Questions box. Any unanswered question(s) will be communicated to the Webinar attendees via





Navigating Your Practices New Normal

Objectives:

- How to Prepare Your Database for Telehealth
- How to Import Well Visit Templates
- How to Import Diagnosis/Symptom Templates
- How to Chart a Telehealth Well Visit
- How to Chart a Telehealth Sick Visit

CORONAVIRUS **COVID-19**









Template Adoption

- Templates are generic and may require customization
 - Workflow
 - ICD Codes
 - Age Default
- Be sure to remove/adapt any language that is not possible to perform at a telehealth visit
- Rename Templates for ease of searching





Activity 1: Preparing Your Database



Scenario

Adjustments to OP Billing to Support Telehealth

- New Telehealth Codes to OP
 - Place of Service 02-Telehealth
 - Modifiers 95 and GQ
 - New CPT and HCPCS Codes
- New Payer Preferences
 - Adds Modifier of YOUR choice to each CPT where the POS is Telehealth.
 - Override POS for Telehealth



Scenario

Review and Update:

- Appointment Zones
- Zone Purpose
- Appointment Types

Appointment Types	Appointment Zones	Zone Purpose	Patient Tracking Sta	ges Roo	ns/Resources	Schedule Tabs	Patient Status	
+@/~>	<							
Visit Type	Des	cription	Duration	Sort 🛆	Appt I	ine Color	Department	Purpose
EXTRA TIME SICK	EXTRA TIME SICK	VISIT	20	2			Doctor	Non-Preventive Encounter
EST WELL	ESTABLISHED WE	LL CHECK-UP	20	3 🚍	Aqua		Doctor	Preventive Encounter
EST TEEN WELL	ESTABLISHED TEE	N WELL VISIT	30	4	Gray		Doctor	Preventive Encounter
EXTRA TIME WELL	EXTRA TIME WEL	L CHECK-UP	30	5 🚔			Doctor	Preventive Encounter
NURSE VISIT	IMMUNIZATION		5	6 🚔	Lime		Nurse	Nurse-Only Encounter
NP SICK	NEW PATIENT SIG	CK VISIT	20	8	Red		Doctor	Non-Preventive Encounter
NP WELL	NEW PATIENT W	ELL CHECK-UP	30	9 🌲			Doctor	Preventive Encounter
NP TEEN WELL	NEW PATIENT TE	EN WELL	30	10	Olive		Doctor	Preventive Encounter
PHONE VISIT	PHONE ENCOUN	TER	10	11 🚔	Yellow		Doctor	Non-Preventive Encounter
VIRTUAL VISIT	TELEHEALTH ENG	OUNTER	20	12			Doctor	Telehealth Encounter
PRENATAL	GROUP PRENATA	IL VISIT	60	13	Green		Doctor	Consultation
CONSULT	CONSULTATION		20	14			Doctor	Consultation
GROUP VISIT	OFFICE GROUP V	ISIT	60	15			Doctor	Consultation
			10	20	Rurple		Doctor	Elu Clinic
TM WELL VISIT	TELEHEALTH WEL	L ENCOUNTER	20	21			Doctor	Preventive Encounter
TM TEEN WELL	TELEHEALTH TEE	N WELL	30	22			Doctor	Preventive Encounter
HOME VISIT SICK	HOME VISIT SICK	EXTRA TIME	30	90 .			Doctor	Non-Preventive Encounter





Let's Get Started



Activity 2: Importing Visit Templates





Scenario

• Telemedicine (Telehealth) Templates can be found on the Help Center

- Well Visits
- **Diagnosis Templates**
- Additional Diagnosis Templates
- <u>Symptom Templates</u>







Let's Get Started



Activity 3: Charting Well Visits



What's Included in Well Visit Templates

- Wording that emphasizes why the Well Visit is being performed via Telehealth
- Documentation that identifies the visit was not done in the office, including location, missing components, and that vitals obtained were provided by the patient/caregiver
- Items of the Physical Exam that cannot be performed virtually have been removed



Let's Get Started

Navigate to a Well Visit: Clinical, Practice Management, or Billing Tab > Calendar > Select Patient Appointment > Right Click "Open Well Visit"



Well Visit Recap

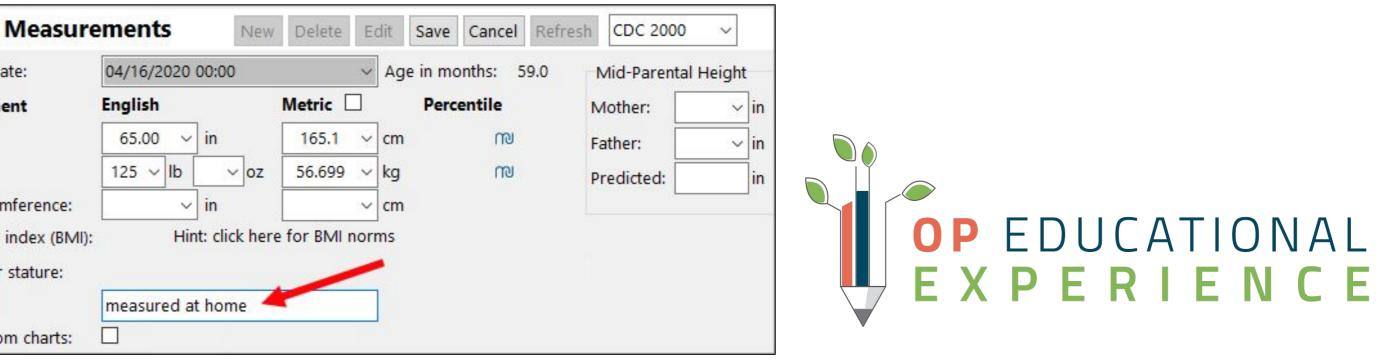
Well: CHARLIE	TEST (107) 🗵				
	Visit status:	✓ Room:	~		
No privacy restrictions	Visit Information				
Include confidential	Visit date/time: Date written:	04/21/2020 ~ 02:21 PM - 04/21/2020 02:21 PM	24h		
9 <u>Visit Info</u>	Place of service:	Telehealth	~		
Interval Hx Problem List Allergies	Practice location: Appointment type:	Healthy Peds TM WELL VISIT	~		
Medications	Accompanied by:	Mother			
Immunizations History Risk Assess Surveys Vitals/Growth Implantables	Entered by: Nurse/assistant: Rendering provider: Supervised by: Staff chaperone:	314 Corinne A Robbins, MD	→ → → Measu Stature		

- Body mass index (BMI):
- Weight for stature:
- Comment:
- Exclude from charts:





Add a Comment to Vitals





Activity 4: Charting Encounter/Sick Visits



What's Included in Encounter/Sick Templates

- via Telehealth
- Documentation that identifies the visit was not done in the office and missing components.
- removed or updated to reflect that it was completed through video connection.

Wording that emphasizes the Encounter/Sick Visit is being performed

• Items of the Detail Exam that cannot be performed virtually have been



Let's Get Started

Navigate to an Encounter/Sick Visit: Clinical, Practice Management, or Billing Tab > Calendar > Select Patient Appointment > Right Click "Open Encounter"



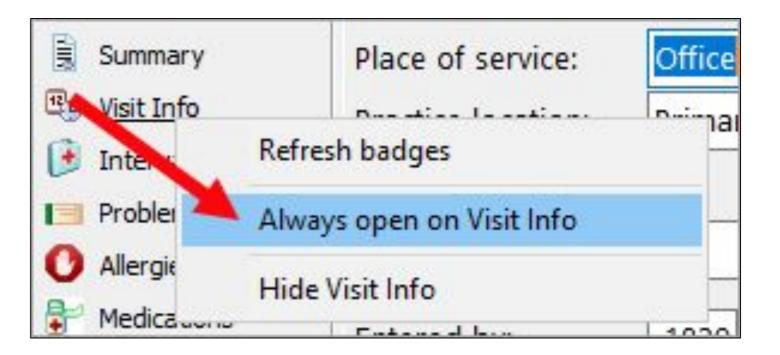
Encounter/Sick Visit Recap

				•	_	
nd	ate		t Ir			h
PUG	alt	VIJI				U
•						

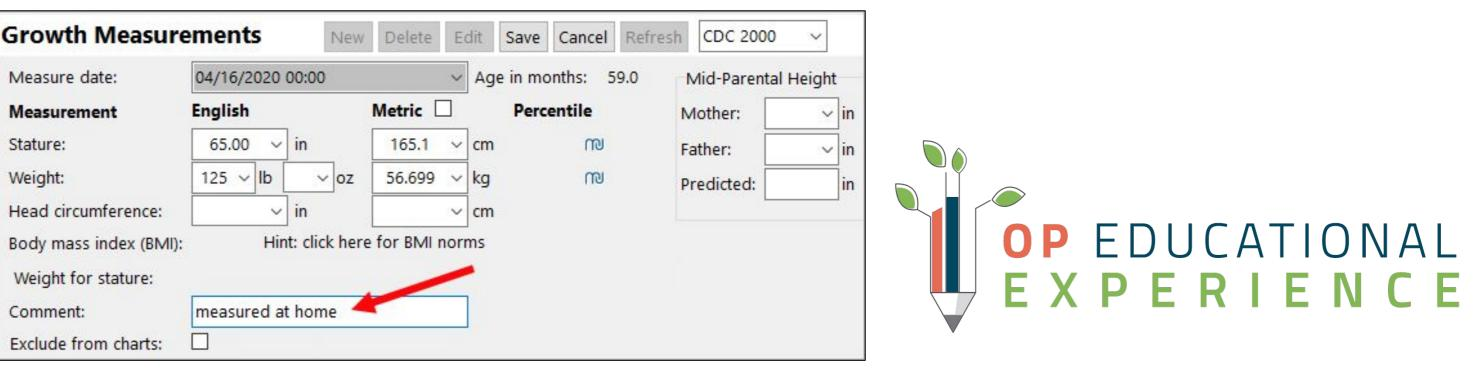
Calendar Schee	dule 🕑 Enc: BRIANA T	EST (111) 🗵		
	Visit status:	~ Room:	~	
No privacy	Visit Informat			
restrictions	Visit date/time: Date written:	04/21/2020 V 02:47 PM 24h 04/21/2020 02:47 PM	1	
B Visit Info	Place of service:	Telehealth 🗸		
CC/HPI/ROS	Practice location:	Healthy Peds ~		
 Problem List Allergies 	Appointment type:	TM SICK VISIT		
Hedications	Accompanied by:	Mother 🗸		
 Immunizations History Risk Assess 	Entered by: Nurse/assistant:	314 ~		3
🖏 Surveys	Rendering provider:	Corinne A Robbins, MD ~		Growth Me
Vitals/Growth Vitals/Growth Implantables Narr Exam	Supervised by: Staff chaperone:	~ ~		Measure date: Measurement
Detail Exam	Telehealth: Provider location:	Office ~		Stature: Weight: Head circumfere
Couns/CoC	Patient location:	Home ~		Body mass inde
Diag Tests Referrals/TOC	Length of visit:	30 ~ minutes		Weight for stat Comment:



Default Visit Info Tab 2



Add a Comment to Vitals





Takeaway Action Plan

- Work with your payers to understand the payer-specific rules about coding and payment
- Review your practices existing appointment types Update Appointment Types to reflect Telemedicine Well and Sick Visits Import and Review Telemedicine Templates and make any of the
- necessary adjustments
- Discuss scheduling telemedicine visits with your staff to ensure that they understand how and where these appointments should be scheduled.



Resources

- Pediatric Practice Survival Checklist for COVID-19
- Telehealth Workflow for Charting and Billing Video
- Telehealth Well Visits: Practice Guidance
- <u>Standard Reports: Scheduled Appointments</u>
- Dr Sue Kressley's Video on Performing Telehealth Well Visits





Questions

- Type it into the Questions box
- Any unanswered question(s) will be communicated to the Webinar attendees via email





The OP Way

We are committed to providing the best **pediatric technology**, **resources**, and **community** to drive practice success and quality patient outcomes.

Our Mission: Improving Health Through Technology





