

Moving Behavioral Health Forward

Navigating ePrescribing (eRX) Webinar

Housekeeping

All attendees will be muted.

Please enter your questions into the Questions box in

the Go To Webinar control panel.





<u>Objectives</u>

- Review Required Facesheet Information
- Access Dr. First
- Add Allergies & Set Preferred Pharmacy
- Add Active Medication History
- Create and Send Prescriptions
- Sync Medications into Med Plan
- Review Dr First Report
- Set up Proxies



ePrescribing using Dr. First



Required Facesheet Fields

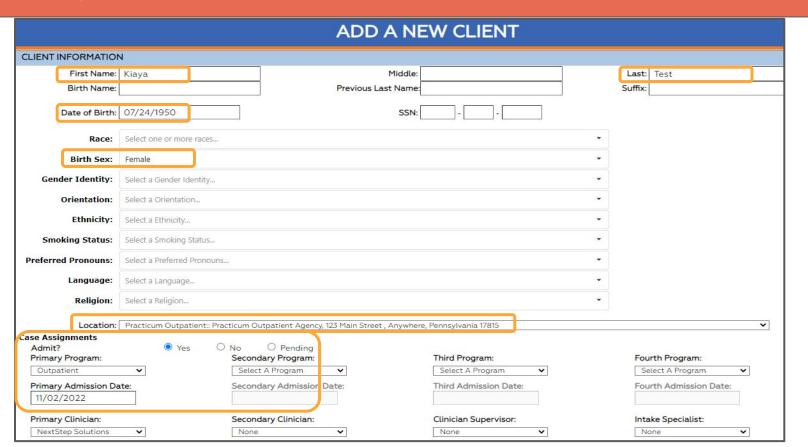
Path: Main Menu > Admissions > Facesheet





Moving Behavioral Health Forward

Required Facesheet Fields





Required Facesheet Fields

Current Residence				
Address:	132 Home St.			
City:	Lakewood	State:	Colorado	Zip Code : 80227
	(Home)	(Business)		(Cell)
Phone:				555-547-8214



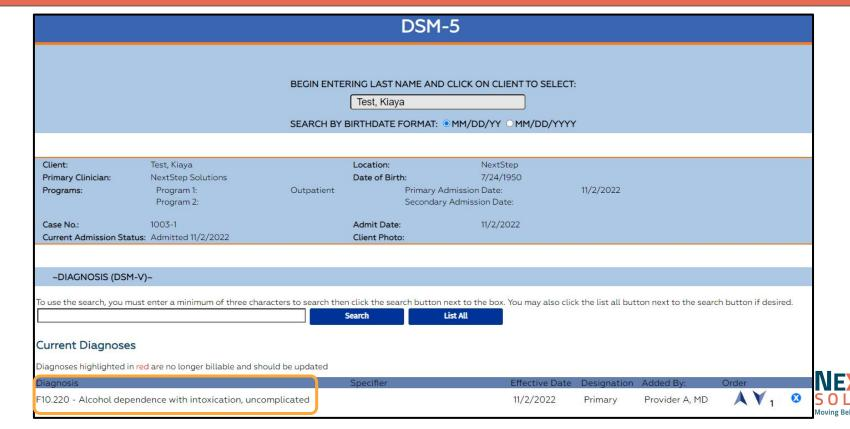
Adding Diagnosis

Path: Main Menu > Treatment Planning > DSM-5



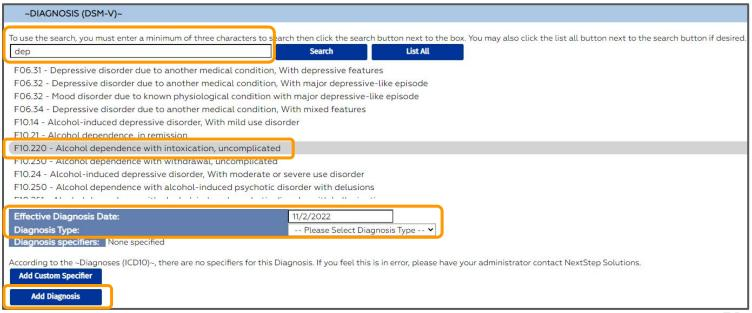


Adding Diagnosis



DSM-5

Path: Main Menu > Treatment Planning > DSM- 5





Accessing DrFirst

Path: Main Menu > Treatment Planning > Medication Plan > Dr First





Accessing Dr First

MEDICATION PLAN					
BEGIN ENTERING LAST NAME AND CLICK ON CLIENT TO SELECT: Test, Kiaya SEARCH BY BIRTHDATE FORMAT: MM/DD/YY MM/DD/YYY					
Name:	Test, Kiaya	Programs:	Outpatient		
Gender:	Female	Social Sec. No.:			
Date of Birth:	7/24/1950	Case No.:	1003-1		
Admit Date:	11/2/2022	Client Ref. No.:			
Primary Clinician:	NextStep Solutions				
		Medication Plan DrFirst	Main Menu		

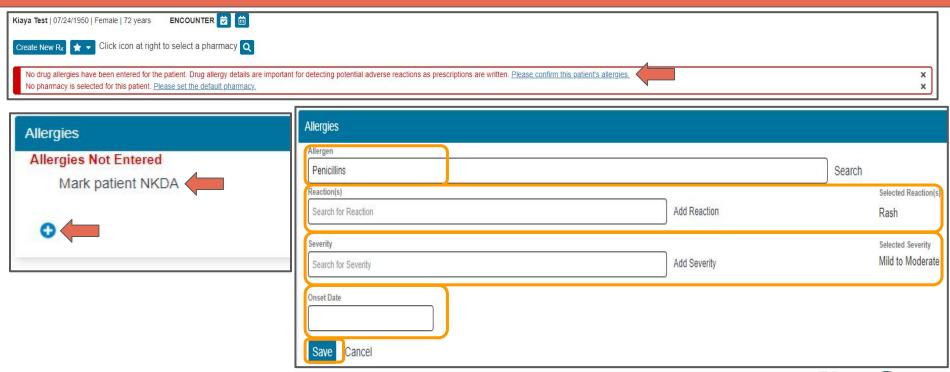


Adding Allergies and Setting a Preferred Pharmacy



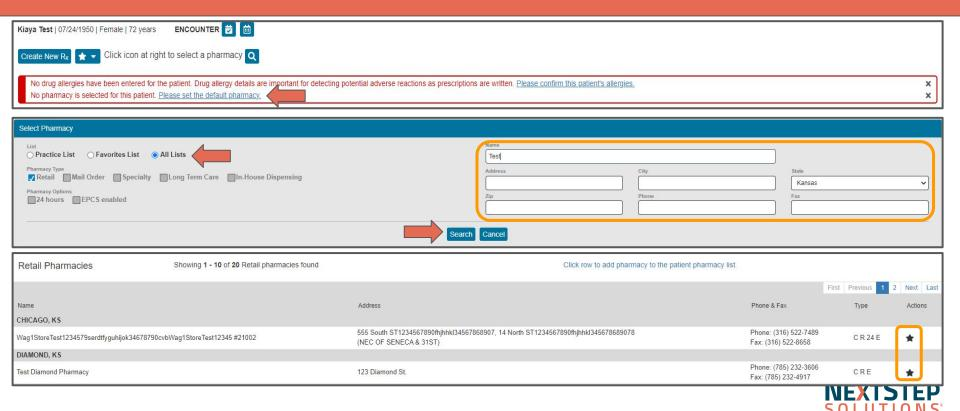


Adding Allergies and Setting a Preferred Pharmacy



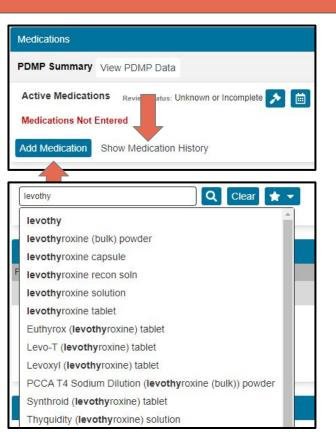


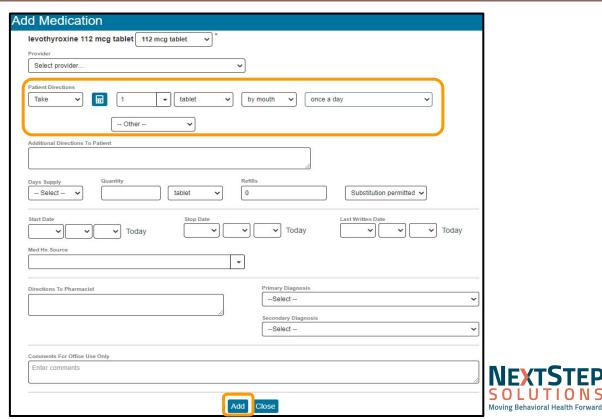
Adding Allergies and Setting a Preferred Pharmacy



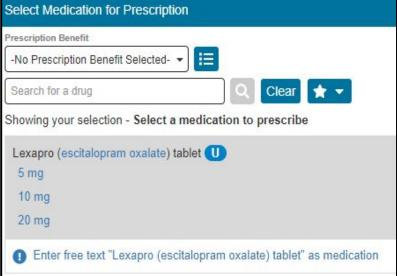
Moving Behavioral Health Forward

Adding Medication History

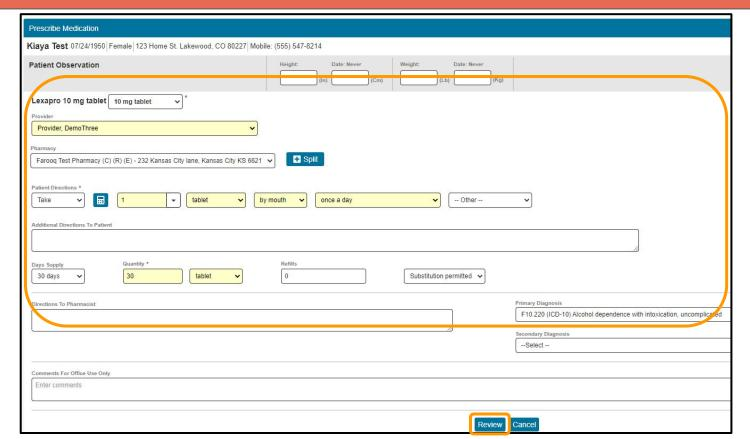








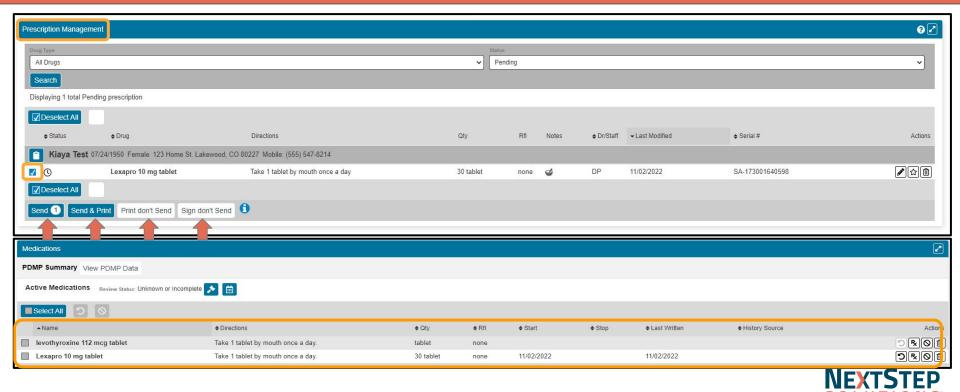






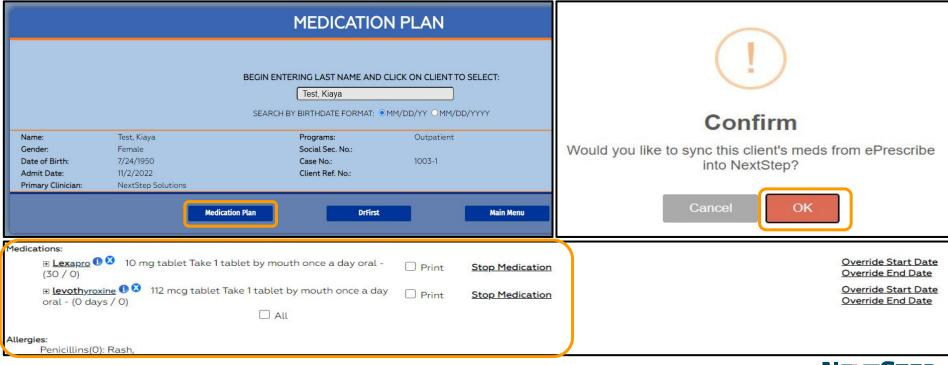






Moving Behavioral Health Forward

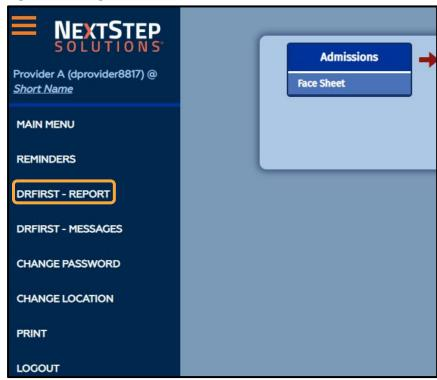
Syncing Medications into Med Plan





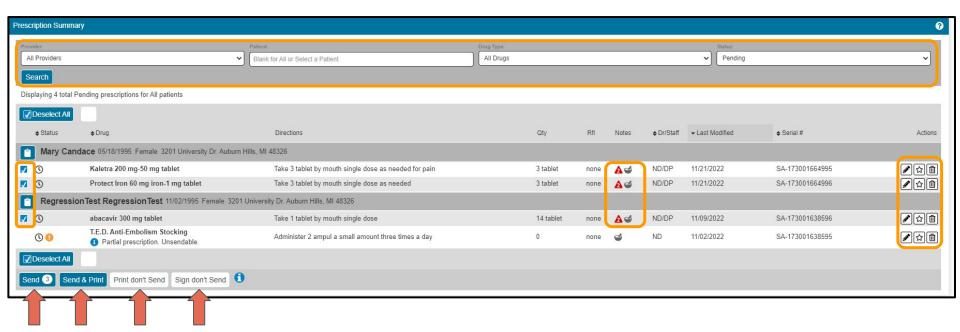
Dr First Reports

Path: Left Hand Menu > DR FIRST - REPORT





Dr First Reports





Setting up Proxy Access

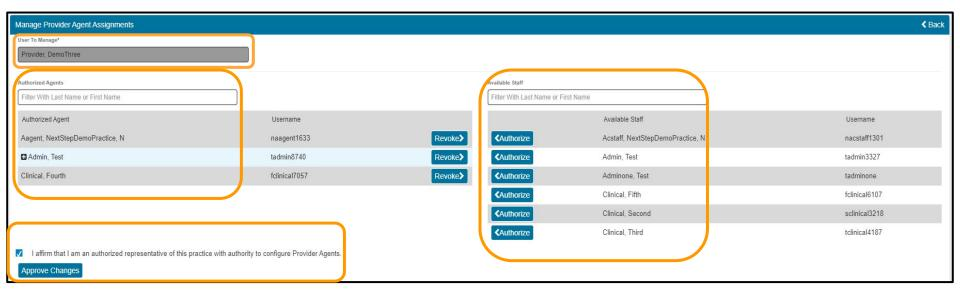
Path: Left Hand Menu > DR FIRST - REPORT > Hamburger Icon > Utilities > Manage Provider Agent Assignments







Setting up Proxy Access





Dr First Workflow in NextStep Solutions Demonstration







Q&A



Adding on Dr First

If you would like to add Dr First, please reach out to your Account Manager.



Resources

Dr First (ePrescribing) Quick Reference Guide

